

Traffic Controller

Who is This Course for?

This training program is designed for anyone working on the road performing Traffic Control duties, directing traffic with a stop/slow down bat or similar control device.







What Qualification will I receive?

The training program includes nationally recognised units of competency:

- RIIWHS201D Work safely and follow WHS policies and procedures
- RIICOM201D Communicate in the workplace
- RIIWHS205D Control traffic with stop/slow bat

\$250*

What will I learn?

Upon successful completion of the training program you will be able to demonstrate knowledge and skills to:

- Work safely by following legislative WHS policies and work procedures
- Identify traffic control hazards and implement risk control measures
- Plan for and respond to emergency situations
- Communicate effectively using a range of techniques, equipment and business technology
- Complete common workplace documentation to organisational requirements
- Identify common traffic signs and understand their purpose in the Industry
- Read, interpret and implement Traffic Control Guidance Scheme (TCGS) and Traffic Control Plans (TCPS)
- Understand and make changes to a TCGS/TCP to suit the specific road environment
- Conduct inspections of worksites and contribute to making changes to TCGS/TCPs
- Conduct risk assessments specific to the Traffic Control Industry and TCGS/TCPs
- Manage traffic flow using stop/slow bat
- Understand stopping sight distances and road user behaviour
- Maintain traffic incident reports and a daily diary of work completed
- Assess and respond to changes in the environment
- Participate in toolbox talks specific to traffic control
- Interpret plans and use distance and measuring devices of method
- Identify and select the correct type of signs and traffic control devices in line with a TCGS/TCP
- Install and remove signs and devices, lane closures, advanced information signage in line with a TCGS/TCP
- Understand speed, environment, type and class of vehicles, traffic density, sight lines, environmental conditions, weather patterns and surface type
- Maintain traffic incident reports and a daily diary











Flow Chart of Qualification

Student Process

Read Brochure Contact Affirm Training

Confirm Training Date

Make Payment via Credit Card

Receive Information and Exam via email

Attend Training Day (with completed exam)

Complete Enrolment Process

Complete Theory and Practical Training

Receive Logbook

Arrange with Traffic Control companies to attend and do work experience

When **work experience** is complete and you have the necessary **evidence**

- Completed Third-Party Observations
- Signed Log Book
- Traffic Control Plans
- Permit or Road Occupancy Licence
- Copy of the Safe Work Method Statement
- Copy of the Risk Assessment

Book a final assessment with Affirm Training

Attend assessment day (15mins early)

- Wear correct P.P.E
- Take White Card
- Take Log Book and Photo Identification
- Take Statement of Completion
- Take work experience evidence

Wait for RMS card (up to 60 days) if successful in assessment process otherwise repeat the assessment process until competent. Additional fees apply if reassessment is required.

Affirm Training

Trading name of Australian Concert and Entertainment Security ABN 16 002 990 794 I ACN 002 990 794 **P** (02) 9699 7711

F (02) 9699 7755 info@affirmtraining.com.au www.affirmtraining.com.au Affirm Training Process

Provide information to potential candidates that make phone enquiries

Take payment and book students on to their preferred dates

Send information packs and exams to student

Morning of training the trainer is to issue Enrolment forms and a language, literacy and numeracy (LLN) test that must be completed.

If student successfully passes LLN test the student completes theory training

If student cannot complete the LLN test, they are advised to seek a refund for the course

Provide theory and practical training to student

Sign and Issue Log Book

Issue Third-Party Observation

Explain to student the process for completing work experience and assessment

Receive phone call to book assessment day

Take payment and send information pack

When student arrives for assessment

- Check White Card
- Check Photo Identification
- Check work experience evidence
- Check Statement of Completion

Assess student on live worksite arranged by Affirm Training

If student is successful, arrange for RMS Photo Card to be sent to their nominated address

National Head Office NSW M/L: 404776913 79 - 81 Regent Street, ASIAL Member: 003749

79 - 81 Regent Street, ASIAL Member: Redfern NSW 2016 Australia RTO: 90024









Delivery Methods and Assessment	
New Entrants Pathway:	Recertification / RPL:
New entrants with no prior experience in the industry will need to complete the following pathway of training and assessment. Face-to-face learning, activities, simulated role plays and theory assessment Practical on the job training and assessment at predetermined worksites	Recertification / RPL candidates may be eligible to receive certification after successful review of evidence supplied. To be determined eligible the candidate must first meet criteria as set out by the training package and Roads and Maritime Services conditions. To confirm eligibility candidates should contact an Affirm Training representative for further advice.
Licensing:	Entry Requirements:
To work as a Traffic Controller in NSW candidates will require a Roads and Maritime Services Photocard. In enrolling on this course you approve Affirm Training to submit on your behalf records of results to RMS to process your Photocard.	All candidates need to provide Proof of Identity. All candidates must complete a Language Literacy and Numeracy test and supply a Unique Student Identifier (USI). Available at www.usi.gov.au
Applicable fees for this service are included in the course cost.	
Replacement cards and certificates will be at the cost of the student. Photocards - \$35 each, Certificates - \$35 each.	
*Fees: \$250 Training + \$150 Assessment Day	Pre-requisites:
This includes: All course materials, face-to-face training and assessment on the job in a pre-determined workplace. Roads and Maritime Services Statement of Completion certificates, Nationally Recognised Statement of Attainments, and Processing of Roads and Maritime Services Photocard.	There are no pre-requisites for this training program however each student must bring a valid Unique Student Identifier (USI). Available at www.usi.gov.au
Support Services	Complaints, Grievances and Appeals
Affirm Training can provide a host of support services for participants who require additional assistance. Before enrolling please contact the Training Services Manager for further advice. Fees may apply for specialist support service. Further information on organisations that can assist in your learning needs can be found on the Affirm Training website.	Affirm Training has robust systems, policies and procedures in place to deal with complaints from participants and employers. Any issues should be directed to the Training Services Manager in writing. Further information on the Complaints, Grievances and Appeals process can be found on the Affirm Training website.
Refund Policy	
All requests for a refundament be made in uniting to ACCC Training Manager sublining the record for a right upon out	

All requests for a refunds must be made in writing to ACES Training Manager outlining the reasons for reimbursement.

All cancellations in writing more than 72 business hours prior to the commencement of the unit will be eligible for a full refund.

If a course is cancelled by Affirm Training fees will be refunded or an alternative course schedule can be negotiated with the client.

Once a course has commenced fees are non-refundable unless the client states exceptional circumstances and can provide a medical certificate or show extreme personal hardship. In this case fees may be refunded but would be on a case by case basis minus an administrative fee of \$50.

If a client withdraws from a unit after the commencement of the unit, no refund of training program fees will be paid.

If a client fails to attend the unit they have enrolled in, no refund of fees will be paid.

In the event that a refund is approved the participant may request a transfer to an alternative unit offered by ACES / Affirm Training.

More Information	Contact Us
Doors close 10 minutes after scheduled start time. Please	Contact an AFFIRM Training representative to find out more.
ensure you arrive early to complete the administration process.	Phone: 02 9699 7711
Candidates will not be accepted into the training program if arriving late. Rescheduling 48hrs before the start of the course	Email: info@affirmtraining.com.au
will incur a re-booking fee of 50%	Website: <u>www.affirmtraining.com.au</u>

Affirm Training

Trading name of Australian Concert and Entertainment Security ABN 16 002 990 794 | ACN 002 990 794 P (02) 9699 7711 F (02) 9699 7755 info@affirmtraining.com.au www.affirmtraining.com.au National Head Office 79 - 81 Regent Street, Redfem NSW 2016 Australia NSW M/L: 404776913 ASIAL Member: 003749 BTO: 90024





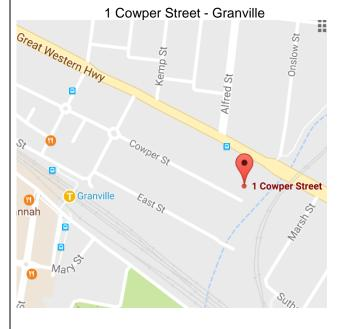




Course Information	
Course Title:	Traffic Controller
Qualification / Unit / Skillset Code:	RIISS00044
Training Location:	Theory & Practical Training Day:
	1 Cowper Street, Granville, NSW 2142
	On-the-Job Assessment Day:
	Holker Busway - Sydney Olympic Park, Homebush, NSW, 2127
	If driving access P5 car park off Hill Road.
Dates:	To be determined.
Duration & Time :	(1) Day Classroom Theory & Practical Training# - 08:00 -
# Please be there 15 minutes early for enrolment.	17:00
	(1) Day Practical Assessment# ** - 07:30 - 16:30
**You must attend the time you have booked in for. You will	
not be accepted on the worksites if you attend at the incorrect time	

How to find us:

Theory Training Location:



<u>Practical</u> Day Location: (Training and Assessment)

Holker Busway



Public Transport: Buses and Trains – 15 mins walk Parking: Public Car Park at \$25 all day parking.

What to bring checklist:

Valid Identification (Photo ID)

Unique Student Identifier – www.usi.gov.au

Writing materials – Pen / Notepad

Payment if approved to pay on the day

NSW White Card or equivalent (Construction Card)

Lunch / Water

Sun Cream

Statement of Completions (must be current)

If you completed training from another organisation

please ensure you bring all of their paperwork.

Affirm Training

Trading name of Australian Concert and Entertainment Security ABN 16 002 990 794 | ACN 002 990 794 P (02) 9699 7711 F (02) 9699 7755 info@affirmtraining.com.au www.affirmtraining.com.au

National Head Office 79 - 81 Regent Street, Redfem NSW 2016 Australia NSW M/L: 404776913 ASIAL Member: 003749 RTO: 90024









What to wear: **Practical Training Notes Traffic Control Courses:** You will be trained on-the-job for practical components of your Students must wear long sleeve shirt, long pants, wide brim hat or course. The training process is designed to ensure you can hard hat and closed in shoes as worn in the Traffic Industry. fulfil the requirements of working in the traffic industry. If you Should you attend without protective clothing you maybe refused feel you are not yet ready for assessment you should discuss entry to the worksites for assessment. this with an Affirm Training representative to coordinate further refresher training. If you were trained by another organisation you must bring all your paperwork to be completed by an Affirm Training organisation. If you don't this will cause delays in the process and may mean you cannot work.

Assessment Day Notes

The assessment day is treated as your induction into working conditions in the traffic and construction industry. You must maintain your own safety and comply with instructions from your Trainer / Assessors.

Students that fail to comply with the safety instructions may be sent home without refund. Use of mobile phones on worksites may cause you to receive a 'Not Yet Competent' grading and you will have to attend another training day at your cost.

Students that are deemed 'Not Yet Competent' maybe asked to return for further training / assessment sessions. Students that attend the assessment day do not automatically receive a pass mark, you must meet all conditions of the training package, performance criteria, required skills and knowledge to be deemed competent by the Assessor. Affirm Training suggest you refresh yourself with your learning guides to ensure you are ready and prepared for the training/assessment process to avoid disappointment.

Students must ensure all paperwork is completed and supplied to their training provider to complete the assessment process. Affirm Training accepts no responsibility for students that fail to comply with completing the necessary paperwork. Additional fees may be incurred for students that require further assistance after the training/assessment day through failure to comply with provided instructions.

To ensure you are fully informed prior to enrolment you should refer to the ACES marketing, procedures and policies related to the course you are enrolling in located at www.acesecurity.com.au

Further information relating to refunds, complaints, appeals and grievances is available from www.acesecurity.com.au Should you require assistance ACES / Affirm Training representatives are available by contacting 02 9699 7711.

By accepting your Workplace training shift you agree to the terms and conditions of the Employee Training Policy (available upon, request attached this document and on the ACES Intranet).

For further information on course fees, refund policies, complaints and grievances please refer to our website.









Video Links

As part of your 'unsupervised training' you need to watch the following videos to get an understanding of what is involved in traffic management, and how to use extinguishers, fight fires, conduct emergency evacuations and isolate and tag machinery. Additionally case studies and informative guidelines have been provided which will provide you with information that is useful in the traffic management industry.

Training Guidance Videos





Traffic Controller Australia

Published on Jun 10, 2015

This video provides you with a better understanding of what a Traffic Controller should do when working on a construction site where plant and machinery are traversing.

https://www.youtube.com/watch?v=WXAnzPbdhN0





Tim Millard

Published on Oct 12, 2015

This video provides shows the operations of Altus a large traffic management.

https://www.youtube.com/watch?v=VxXxfY-hDfg





Tim Millard

Published on Oct 5, 2015

This video provides shows the operations of Altus a large traffic management.

https://www.youtube.com/watch?v=ACdBQXrWd28





Tim Millard

Published on Apr 30, 2016


A thoughtful video for something to think about when working on roads.

https://www.youtube.com/watch?v=NWdrbJ0W2fc





Training Guidance Videos





Tim Millard

Published on Oct 19, 2015

Words from a traffic control supervisor.

https://www.youtube.com/watch?v=o3CVBxNUQG8





A1 Highways

Published on Aug 19, 2015

Innovative machinery being trialled for installing and collecting traffic cones in Australia.

https://www.youtube.com/watch?v=5hfl0x6EjNo





Fury Road

Published on Jan 1, 2018

Road rage – the types of people you will meet on the road.

https://www.youtube.com/watch?v=smnlC30HUdE





Caters Clips

Published on Jun 1, 2016

Road rage – the types of people you will meet on the road.

https://www.youtube.com/watch?v=IGg_72XTPyg





OtenMaritimeStudies

Published on Aug 9, 2009

How to extinguisher oil spill fires with Powder and Foam extinguishers.

https://www.youtube.com/watch?v=iLa6JZ8y2W4

ABN 16 002 990 794 | ACN 002 990 794





Training Guidance Videos





ExtremeAutoNews Published on Dec 17, 2011

How to put out a car fire under the bonnet

https://www.youtube.com/watch?v=JtM3SWrzFRk





Safetycare Published on Jul 21, 2011

What to expect when evacuation of a building occurs

https://www.youtube.com/watch?v=UuTowptYIrM





Safetycare Published on Mar 12, 2009

What to know about lock-out and tagging procedures

https://www.youtube.com/watch?v=CV6BDf40yZg





Plumbing Council Published on Sep 3, 2013

What to consider when investigating a construction accident

https://www.youtube.com/watch?v=80dLVf_cpTA







Case Studies



WNEWS

Road traffic worker hit and killed by car

http://www.abc.net.au/news/2009-08-04/traffic-controller-killed-inroadworks-crash/1378172



The Chronicle

Collision with traffic controller parked vehicle

https://www.thechronicle.com.au/news/one-person-trapped-afterhighway-crash/3193279/





Road traffic worker hit and killed by car

https://www.gt.com.au/news/police-diversion-place-following-fatalcollision/2767179/



Cöurier 📶 Mail

Traffic Controller killed on roads

http://www.couriermail.com.au/news/queensland/queenslandroads-road-traffic-worker-hit-and-killed-by-car-on-bruce-highwaynear-tanawha/news-story/68ced4f17db2341f0e8f246a8264dc6d










Industry Guidelines and Traffic Management Standards

Each state and territory of Australia have guidelines they must comply with in terms of traffic management. The AS1742.3 Manual for uniform traffic control devices is also used as a national guideline in conjunction with each jurisdictions legislative and best practice documentation.

Below are some links to important documents that all traffic management staff should be aware of and have access to.





http://www.rms.nsw.gov.au/business-industry/partners-suppliers/documents/technical-manuals/tcws-version-4/tcwsv4i2.pdf



Department of Transport and Main Roads

https://www.tmr.qld.gov.au/business-industry/Technical-standards-publications/Manual-of-uniform-traffic-control-devices.aspx



https://www.google.com.au/url?sa=t&rct=j&q=&esrc=s&source=web&cd=4&cad=rja&uact=8&ved=0ahUKEwjK-JnB4svYAhVDW7wKHY_gA_cQFghiMAM&url=http%3A%2F%2Fwww.iaff.org%2Fhs%2FEVSP%2FMUTCD%2520Manual%2520r.1.pdf&usq=AOvVaw0CwVLVsWkLOtU_1bWFNdEt



https://www.nzta.govt.nz/resources/traffic-control-devices-manual/





Traffic and Recruitment Companies currently employing new recruits.



WARP Traffic Control

Phone: 1300 019 304

Email: enquiries@wta.edu.au



Retro Traffic

Phone: 1300 197 683

Email: info@retrotraffic.com.au



Hunter Labour Hire

Phone: +61 2 8985 2019

Email: info@hunterlabourhire.com.au



AAA Traffic Control

Phone: +61 2 9675 7731

Email: info@aaatrafficcontrol.com.au



Evolution Group

Phone: 1300 880 481

Email: info@theevolutiongroup.com.au



D&D Traffic Management

Phone: 1300 597 622

Email: info@dd-group.com.au



ACR World

Phone: +61 2 8079 0900

Email: sydney@arcworld.com



Orbital Traffic Management

Phone: 1300 885 415

Email: info@orbitaltraffic.com.au



Workforce Road Services

Phone: 1300 306 830



CATO Logistics Pty Ltd

Phone: +61 2 9517 1313

Email: <u>info@catologistics.com.au</u>

Affirm Training

Trading name of Australian Concert and Entertainment Security ABN 16 002 990 794 | ACN 002 990 794 P (02) 9699 7711 F (02) 9699 7755 info@affirmtraining.com.au www.affirmtraining.com.au National Head Office

79 - 81 Regent Street, Redfern NSW 2016 Australia NSW M/L: 404776913 ASIAL Member: 003749 BTO: 90024









Approved Clothing for Assessment Days

When attending an Assessment Day you are required to wear the appropriate safety clothing in line with working under construction site conditions.

All traffic clothing and boots can be easily purchased online, at safety shops or at your local markets for less than \$150 and is a requirement when working on any roads.

Should you arrive at the Assessment Day in inappropriate clothing then you maybe refused entry.

No refunds are offered to students that fail to read and comply with these conditions.





Affirm Training Trading name of Australian Concert

Trading name of Australian Concert and Entertainment Security ABN 16 002 990 794 I ACN 002 990 794 P (02) 9699 7711 F (02) 9699 7755 info@affirmtraining.com.au www.affirmtraining.com.au National Head Office 79 - 81 Regent Street, Redfern NSW 2016 Australia NSW M/L: 404776913 ASIAL Member: 003749 RTO: 90024





